The Annual Quality Assurance Report (AQAR) of the IQAC

All NAAC accredited institutions will submit an annual self-reviewed progress report to NAAC, through its IQAC. The report is to detail the tangible results achieved in key areas, specifically identified by the institutional IQAC at the beginning of the academic year. The AQAR will detail the results of the perspective plan worked out by the IQAC. (*Note: The AQAR period would be the Academic Year. For example, July 1, 2012 to June 30, 2013*)

| Part | - | Α |
|------|---|---|
|------|---|---|

| 1. Details of the Institution | |
|------------------------------------|--------------------------|
| 1.1 Name of the Institution | RAJA SHIV PRASAD COLLEGE |
| | |
| 1.2 Address Line 1 | AT : JHARIA |
| | |
| Address Line 2 | P.O. JHARIA |
| | JHARIA |
| City/Town $$ | |
| | |
| State | JHARKHAND |
| | |
| Pin Code | 828111 |
| | principal@rspcollege.org |
| Institution e-mail address | pinicipal@ropcollogo.org |
| | 09973849508 |
| Contact Nos. | |
| Name of the Head of the Institutio | Dr. J. M. LUGUN |
| Name of the Head of the Institutio | n: |
| Tel. No. with STD Code: | 0326 - 2313127 |
| | |
| Mobile: | 09973849508 |
| | |

Name of the IQAC Director/Co-ordinator:

Dr. J. N. SINGH - DIRECTOR Dr. K. BANDYOPADHYAY -CO-ORDINATOR

Mobile:

09431315858/09431720167

IQAC e-mail address:

principal@rspcollege.org

1.3 NAAC Track ID (For ex. MHCOGN 18879)

JHCOGN12718

1.4 NAAC Executive Committee No. & Date: (For Example EC/32/A&A/143 dated 3-5-2004. This EC no. is available in the right corner- bottom of your institution's Accreditation Certificate)

1.5 Website address:

www.rspcollege.org

Web-link of the AQAR: <u>www.rspcollege.org/AQAR2009-</u> 10.doc

For ex. http://www.ladykeanecollege.edu.in/AQAR2012-13.doc

1.6 Accreditation Details

| S1 No | Cuala | Crada | CCDA | Year of | Validity |
|---------|-----------------------|-------|------|---------------|------------|
| Sl. No. | Cycle | Grade | CGPA | Accreditation | Period |
| 1 | 1 st Cycle | В | 72 | 2006 | FIVE YEARS |
| 2 | 2 nd Cycle | | | | |
| 3 | 3 rd Cycle | | | | |
| 4 | 4 th Cycle | | | | |

1.7 Date of Establishment of IQAC :

DD/MM/YYYY

10/04/2014

1.8 AQAR for the year (for example 2010-11)

2009 - 10

1.9 Details of the previous year's AQAR submitted to NAAC after the latest Assessment and Accreditation by NAAC ((for example AQAR 2010-11submitted to NAAC on 12-10-2011)

| i. AQAR | N.A.(NOT | APPLICABLE) | (DD/MM/YYYY)4 | |
|-------------------|--------------------------|----------------------|-------------------------------------|--------|
| ii. AQAR | N.A. | | (DD/MM/YYYY) | |
| iii. AQAR | N.A. | | (DD/MM/YYYY) | |
| iv. AQAR | AQAR 2009 -10 on | 18/04/2015 | (DD/MM/YYYY) | |
| 1.10 Institutiona | ıl Status | | | |
| University | | State √ Central [| Deemed Private | |
| Affiliated C | ollege | Yes No 🗸 |] | |
| Constituent | College | Yes 🗸 No |] | |
| Autonomous | college of UGC | Yes No 🗸 |] | |
| Regulatory A | Agency approved Inst | itution Yes $$ | No | |
| (eg. AICTE, 1 | BCI, MCI, PCI, NCI) |) | | |
| Type of Instit | ution Co-education | on 🗸 Men | Women | |
| | Urban | √ Rural | Tribal | |
| Financial St | tatus Grant-in- | aid UGC 2(f |) \checkmark UGC 12B \checkmark | |
| | Grant-in-ai | d + Self Financing | Totally Self-financing | |
| 1.11 Type of Fa | culty/Programme | | | |
| Arts | √ Science | Commerce $$ L | aw PEI (Phys Edu) | |
| TEI (I | Edu) √ Engineering | g Health Science | e Management | |
| Other | s (Specify) | - N.A | | |
| | | | | 7 |
| 1.12 Name of the | e Affiliating University | y (for the Colleges) | VINOBA BHAVE UNIVERSITY, | |
| | | • • • • | HAZARIBAG | |
| Revised Guidel | ines of IQAC and su | Ibmission of AQAR | | Page 3 |

1.13 Special status conferred by Central/ State Government-- UGC/CSIR/DST/DBT/ICMR etc

| | | -N.A | |
|---|---|---------------------|--|
| Autonomy by State/Central Govt. / Universit | y |] | |
| University with Potential for Excellence | | UGC-CPE | |
| DST Star Scheme | | UGC-CE | |
| UGC-Special Assistance Programme | | DST-FIST | |
| UGC-Innovative PG programmes | | Any other (Specify) | |
| UGC-COP Programmes | | | |

2. IQAC Composition and Activities

| | 07 |
|---|-------|
| 2.1 No. of Teachers | 07 |
| 2.2 No. of Administrative/Technical staff | 02/01 |
| 2.3 No. of students | Nil |
| 2.4 No. of Management representatives | Nil |
| 2.5 No. of Alumni | 01 |
| 2. 6 No. of any other stakeholder and | Nil |
| community representatives | |
| 2.7 No. of Employers/ Industrialists | Nil |
| 2.8 No. of other External Experts | 01 |
| 2.9 Total No. of members | 12 |

| 2.10 No. of IQAC meetings held | THREE (IN 2014) |
|--------------------------------|-----------------|
|--------------------------------|-----------------|

| 2.11 No. of meetings with various stakeholders: No. \bigcirc 3 Faculty \checkmark |
|--|
| Non-Teaching Staff Students \checkmark Alumni \checkmark Others |
| 2.12 Has IQAC received any funding from UGC during the year? Yes \square No \checkmark |
| If yes, mention the amount |
| 2.13 Seminars and Conferences (only quality related) |
| (i) No. of Seminars/Conferences/ Workshops/Symposia organized by the IQAC |
| Total Nos. International National State Institution Level 02 |
| |
| (ii) Themes IMPORTANCE OF EDUCATION |
| 2.14 Significant Activities and contributions made by IQAC |
| To enhance quality education through interaction among teachers & Students. To organize inter-departmental and departmental Seminars for updating the present status of research works in different fields . |
| |

2.15 Plan of Action by IQAC/Outcome

The plan of action chalked out by the IQAC in the beginning of the year towards quality enhancement and the outcome achieved by the end of the year *

| Plan of Action | Achievements |
|---|--|
| Interaction for quality education Seminars/discussions | Improvement in results of DI, DII & DIII (University) Exams Enrichment of Knowledge in respective fields Promotion under CAS |

* Attach the Academic Calendar of the year as Annexure.

| 1. Number of Holidays : 154 | |
|--|--|
| 2. Number of Working Days : 211 | |
| 3. Classes Engaged (in days) : 183 | |
| 2.15 Whether the AQAR was placed in statutory body Yes \checkmark No | |
| Management Syndicate Any other body | |
| Provide the details of the action taken | |
| Necessary actions as recommended by IQAC have been taken from time to | |
| time | |

Criterion - I

1. Curricular Aspects

| Level of the Programme | Number of existing Programmes | Number of programmes added during the year | Number of self-financing programmes | Number of value added / Career Oriented programmes |
|---------------------------|-------------------------------------|--|---|---|
| PhD | | | | |
| PG | ONE | | | |
| UG | FIFTEEN | | ONE | |
| PG Diploma | | | | |
| Advanced Diploma | | | | |
| Diploma | | | | |
| Certificate | | | | |
| Others | | | | |
| Total | 16 | | 01 | |
| Interdisciplinary | | | | |
| Innovative | | | | |

1.1 Details about Academic Programmes

1.2 (i) Flexibility of the Curriculum: CBCS/Core/Elective option / Open options(ii) Pattern of programmes:

| Pattern | Number of programmes |
|-----------|----------------------|
| Semester | |
| Trimester | |
| Annual | 17 |

- 1.3 Feedback from stakeholders*
 Alumni
 √
 Parents
 √
 Employers
 Students
 √

 (On all aspects)
 Mode of feedback
 :
 Online
 Manual
 √
 Co-operating schools (for PEI)
- *Please provide an analysis of the feedback in the Annexure

1.4 Whether there is any revision/update of regulation or syllabi, if yes, mention their salient aspects.

YES; To provide better opportunities to the students

1.5 Any new Department/Centre introduced during the year. If yes, give details.

- NO -

Criterion - II

2. Teaching, Learning and Evaluation

| 2.1 Total No. of | Total | Asst. | Prot | fessors | Asso | ciate Pr | ofessors | s Pro | ofessors | Othe | ers |
|--|-----------------|-----------------|------|--------------------|------|----------|----------|--------|----------|-------|-----|
| permanent faculty | 28 | 15 | | | 08 | | | 01 | | 04 | |
| 2.2 No. of permanent faculty with Ph.D. 15 | | | | | | | | | | | |
| 2.3 No. of Faculty Positio | Dre | st. ofessors | s | Associa Profess | | Profes | sors | Others | 8 | Total | |
| Recruited (R) and Vacant (V during the year | (V) (R) (R) | V | , | R | V | R | V | R | V | R | V |
| | | - 30 | 6 | - | - | - | - | - | 07 | - | 43 |

2.4 No. of Guest and Visiting faculty and Temporary faculty NIL NIL 05

2.5 Faculty participation in conferences and symposia:

| No. of Faculty | International level | National level | State level |
|------------------|---------------------|----------------|-------------|
| Attended | 04 | 17 | - |
| Presented papers | 04 | 17 | - |
| Resource Persons | - | 01 | - |

2.6 Innovative processes adopted by the institution in Teaching and Learning:

- Group discussion
- Class room Seminar
- Use of ICT
- 2.7 Total No. of actual teaching days during this academic year



2.8 Examination/ Evaluation Reforms initiated by the Institution (for example: Open Book Examination, Bar Coding, Double Valuation, Photocopy, Online Multiple Choice Questions)

| N.A. | N.A. | |
|------|------|--|
|------|------|--|

- 2.9 No. of faculty members involved in curriculum restructuring/revision/syllabus development as member of Board of Study/Faculty/Curriculum Development workshop
- 2.10 Average percentage of attendance of students

76%

2.11 Course/Programme wise

distribution of pass percentage :

| Title of the ProgrammeTotal no. of students | | | Division | | | | | | | |
|---|----------|---------------|----------|------|-------|--------|--|--|--|--|
| Trogramme | appeared | Distinction % | I % | II % | III % | Pass % | | | | |
| M. COM | 98 | NIL | 65 | 27 | NIL | 94 | | | | |
| B.COM(H) | 244 | NIL | 98 | 135 | NIL | 95 | | | | |
| B.COM(G) | 59 | NIL | 01 | 39 | 16 | 95 | | | | |
| B.SC(H) | 96 | NIL | 35 | 42 | NIL | 80 | | | | |
| B.SC(G) | 04 | NIL | NIL | 01 | NIL | 25 | | | | |
| B.A(H) | 189 | NIL | 05 | 166 | NIL | 90 | | | | |
| B.A(G) | 59 | NIL | NIL | 19 | 16 | 59 | | | | |
| B.Ed | 84 | 45 | 38 | NIL | NIL | 99 | | | | |

2.12 How does IQAC Contribute/Monitor/Evaluate the Teaching & Learning processes :

Members of IQAC

- Encourage faculty to interact with the students more frequently •
- Discuss with the students and parents to get feedback from them for further improvement ٠
- in

course curriculum.

2.13 Initiatives undertaken towards faculty development

| Faculty / Staff Development Programmes | Number of faculty benefitted |
|--|---------------------------------|
| Refresher courses | 04 |
| UGC - Faculty Improvement Programme | NIL |
| HRD programmes | NIL |
| Orientation programmes | 10 |
| Faculty exchange programme | NIL |
| Staff training conducted by the university | 02 |
| Staff training conducted by other institutions | NIL |
| Summer / Winter schools, Workshops, etc. | NIL |
| Others | 06 |

2.14 Details of Administrative and Technical staff

| ٠L | etails of Administrative | and Technical s | taff | | | |
|----|---------------------------------|--------------------|---------------------|---------------------|----------------------------|--|
| | Category Number of Permanent | | Number of Vacant | Number of permanent | Number of positions filled | |
| | | Employees | Positions | the Year | temporarily | |
| | Administrative Staff | 47 20:III 27:IV | +14 =25 | NIL | | |
| | Tachnical Staff | 1 | | • | | |

Technical Staff

Criterion - III

3. Research, Consultancy and Extension

3.1 Initiatives of the IQAC in Sensitizing/Promoting Research Climate in the institution

- Encourages teachers & students to participate in the National/International conferences/sEMINARS
- Supports faculty for organizing seminar/conferences
- Shares/exchanges new ideas through mutual discussions
- 3.2 Details regarding major projects N.A.

| | Completed | Ongoing | Sanctioned | Submitted |
|---------------------|-----------|---------|------------|-----------|
| Number | | | | |
| Outlay in Rs. Lakhs | | | | |

3.3 Details regarding minor projects

| | Completed | Ongoing | Sanctioned | Submitted |
|---------------------|-----------|---------|------------|-----------|
| Number | 01 | - | - | YES |
| Outlay in Rs. Lakhs | 0.50 LAKH | - | - | YES |

3.4 Details on research publications

| | International | National | Others |
|--------------------------|---------------|----------|--------|
| Peer Review Journals | 18 | 45 | - |
| Non-Peer Review Journals | - | - | - |
| e-Journals | - | - | - |
| Conference proceedings | 15 | 31 | - |

3.5 Details on Impact factor of publications:

| Range | 0.3 -5.0 | Average | 3 | h-index | 3 | Nos. in SCOPUS | | |
|-------|-------------|---------|---|---------|---|----------------|--|--|
|-------|-------------|---------|---|---------|---|----------------|--|--|

3.6 Research funds sanctioned and received from various funding agencies, industry and other organisations

-N.A.-

| | | 1 1.7 1. | | |
|---|----------|----------------|-------------|----------|
| Nature of the Project | Duration | Name of the | Total grant | Received |
| Nature of the Project | Year | funding Agency | sanctioned | |
| Major projects | | | | |
| Minor Projects | | | | |
| Interdisciplinary Projects | | | | |
| Industry sponsored | | | | |
| Projects sponsored by the | | | | |
| University/ College | | | | |
| Students research projects (other than compulsory by the University) | | | | |
| Any other(Specify) | | | | |
| Total | | | | |
| | | | | |

| 3.7 No. of books published | i) W | ith ISBN No. | 01 | | napters in E | Edited Bo | ooks 01 | |
|------------------------------|---------|----------------------|--------------|----------|--------------|-----------|-------------|---------|
| | ii) W | ithout ISBN No | ». X | | | | | |
| 3.8 No. of University Depa | rtment | s receiving fund | ls from | | | | | |
| | UGC- | SAP | CAS | V | DS | T-FIST | x | , |
| | DPE | X | L | <u> </u> | DE | 3T Schei | me/funds X | |
| 3.9 For colleges | Auton | omy X | CPE [| Х | DE | BT Star | Scheme | |
| | INSPI | RE X | CE [| Х | An | y Other | (specify) X | |
| 3.10 Revenue generated thr | ough c | consultancy | NIL | | | | | |
| 3.11 No. of conferences | | Level | Internatio | nal | National | State | University | College |
| organized by the Institu | ition | Number Sponsoring | | | 05 UGC | | | - 02 |
| | | agencies | | | | | | |
| | | | | | | | | |
| 3.12 No. of faculty served a | as expe | erts, chairperson | is or resour | rce p | ersons (|)1 | | |
| 3.13 No. of collaborations | | Internation | nal | Na | tional 04 | 1 | Any other | |
| 3.14 No. of linkages create | d durir | ng this year | 03 | | | | | |
| 3.15 Total budget for resea | rch for | current year in | lakhs : -N | IIL | | | | |
| From Funding agency | | From 1 | Manageme | nt of | University | /College | e | |
| Total | | | | | | | | |
| | | | | | | | | |

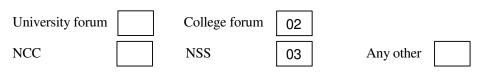
3.16 No. of patents received this year

| Type of Patent | | Number |
|----------------|---------|--------|
| National | Applied | NIL |
| Inational | Granted | NIL |
| International | Applied | NIL |
| International | Granted | NIL |
| Commercialised | Applied | NIL |
| Commercialised | Granted | NIL |

3.17 No. of research awards/ recognitions received by faculty and research fellows Of the institute in the year

| | Total | International | National | State | University | Dist | College |] | |
|---|-----------|------------------|-------------|----------|--------------|----------|------------|---------------------|--|
| | 02 | - | 02 | - | - | - | - |] | |
| 3.18 No. of faculty from the Institution 04 who are Ph. D. Guides 04 and students registered under them 08 3.19 No. of Ph.D. awarded by faculty from the Institution 02 3.20 No. of Research scholars receiving the Fellowships (Newly enrolled + existing ones) | | | | | | | | | |
| 3.20 N | lo. of Re | esearch scholars | s receiving | the Fell | lowships (Ne | wly en | rolled + e | xisting ones) | |
| | J | IRF | SRF | | Project Fel | lows | | Any other | |
| | | | | | | L | | | |
| 2 21 N | T£-4 | - 1 4- D 4: - : | 4- 1 : NICC | | | | | | |
| 3.21 N | io. of su | idents Participa | ated in NSS | events | : -NIL- | | | | |
| | | | | | Universit | y level | | State level | |
| | | | | | National | level | | International level | |
| | | | | | | | | | |
| 3.22 N | Io. of st | udents participa | ated in NC | C event | s: -NIL- | | | | |
| | | | | | Universit | ty level | | State level | |
| | | | | | National | level | | International level | |
| | | | | | | | | | |
| | | | | | | | | | |
| 3.23 N | lo. of A | wards won in N | NSS: | -NIL | ,- | | | | |
| | | | | | Universit | y level | | State level | |
| | | | | | National | level | | International level | |
| | | | | | | | | | |
| 3 74 1 | Io of A | wards won in N | | | -NIL- | | | | |
| 3.24 F | NU. UI A | | NCC. | - | | | | | |
| | | | | | Universit | y level | | State level | |
| | | | | | National | level | | International level | |
| | | | | | | | | | |

3.25 No. of Extension activities organized



3.26 Major Activities during the year in the sphere of extension activities and Institutional Social Responsibility

- National Youth Week Day
- International Science Day
- International Women's Day
- International AIDS day

Criterion - IV

4. Infrastructure and Learning Resources

4.1 Details of increase in infrastructure facilities:

| Facilities | Existing | Newly created | Source of | Total |
|--|----------|---------------|----------------|-----------|
| | | | Fund | |
| Campus area (in Sq. Mts) | 30351.5 | NO | N.A. | 30351.5 |
| | | | | (Sq. Mts) |
| Class rooms | 08 | NO | N.A. | 08 |
| Laboratories | 08 | NO | N.A. | 08 |
| Seminar Halls | 01 | NO | N.A. | 01 |
| No. of important equipments purchased (\geq 1-0 lakh) during the current year.(2010-11) | 623 | 08 | STATE GOVT. | 631 |
| Value of the equipment purchased during | 1-1.5 | 2,15,691.0 | STATE | 1-1.5 |
| the year (Rs. in Lakhs) | CRORE | 0 | GOVT. | CRORE |
| Others | NIL | NIL | NIL | NIL |

- 4.2 Computerization of administration and library
 - · Library automation : NOT DONE; needs automation
 - Computerization of administrative works have been
 - Adopted and several official works are being done.

4.3 Library services:

| | Existing | | Newl | y added | Total | |
|------------------|----------|----------------|------|---------|-------|----------------|
| | No. | Value | No. | Value | No. | Value |
| Text Books | 33256 | More than 10 | 61 | 8559 | 33317 | More than 10 |
| | | lacs but exact | | | | lacs but exact |
| | | cost cannot be | | | | cost cannot be |
| | | ascertained | | | | ascertained |
| Reference | 881 | 176351/- | NIL | NIL | 881 | 176351/- |
| Books | | | | | | |
| e-Books | - | - | - | - | - | - |
| Journals | 111 | 27551/- | NIL | NIL | 111 | 27551/- |
| e-Journals | - | - | - | - | - | - |
| - | - | - | - | - | | |
| CD & Video | 08 | ~3100/- | - | - | 08 | ~3100/- |
| Others (specify) | - | - | - | - | - | - |

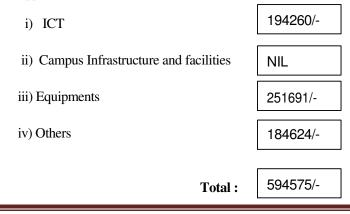
4.4 Technology up gradation (overall)

| | Total Computers | Computer Labs | Internet | Browsing Centres | Computer Centres | Office | Depart- ments | Others |
|----------|--------------------|------------------|----------|---------------------|---------------------|--------|------------------|--------|
| Existing | 04 | 01 | 01 | - | - | 07 | 15 | 03 |
| Added | 00 | - | - | - | - | - | - | - |
| Total | 04 | 01 | 01 | - | - | 07 | 15 | 03 |

4.5 Computer, Internet access, training to teachers and students and any other programme for technology upgradation (Networking, e-Governance etc.)

| Computer: Access to students & staff |
|--------------------------------------|
| Internet : Access to staff only |
| Training to staff : Time to Time |
| |

4.6 Amount spent on maintenance in lakhs : Rs Eleven lac twenty eight thousand six hundred sixty nine only (approx)



Criterion - V 5. Student Support and Progression

5.1 Contribution of IQAC in enhancing awareness about Student Support Services

Enhancing awareness about student support services among the staff members in regard to teaching, admission, extra- and cocurricular activities.

5.2 Efforts made by the institution for tracking the progression

The college administration gives whole hearted efforts for tracking the progression from time to time.

5.3 (a) Total Number of students UG PG Ph. D. Others 3098 221 08 84 (b) No. of students outside the state 217 NIL (c) No. of international students No % No % Women Men 2319 68% 1092 32%

| Last Year | | | | This Year | | | | | | | |
|-----------|-----|----|-----|--------------------------|-------|---------|-----|----|-----|--------------------------|-------|
| General | SC | ST | OBC | Physically Challenged | Total | General | SC | ST | OBC | Physically Challenged | Total |
| 2819 | 198 | 23 | 369 | 02 | 3411 | 2913 | 221 | 21 | 471 | 01 | 3627 |

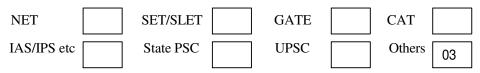
Demand ratio 1.5:1 Dropout % 4%

5.4 Details of student support mechanism for coaching for competitive examinations (If any)

-N.A.-

No. of students beneficiaries

5.5 No. of students qualified in these examinations



5.6 Details of student counselling and career guidance

| Student counselling and career guidance: Faculty members | | | | | | |
|---|--|--|--|--|--|--|
| engage their selves in counselling the students at the time | | | | | | |
| of admission and guide the final year students about future | | | | | | |
| prospects of different courses. | | | | | | |

No. of students benefitted



5.7 Details of campus placement


| | Off Campus | | |
|---------------------------------------|------------------------------------|------------------------------|---------------------------|
| Number of Organizations Visited | Number of Students Participated | Number of Students Placed | Number of Students Placed |
| 3 | 31 | NIL | NOT KNOWN |

5.8 Details of gender sensitization programmes

| • | Programmes organized by NSS Units for protecting female |
|---|--|
| | child, to cater education to female chid, to avoid child |
| | marriage etc. |

5.9 Students Activities

5.9.1 No. of students participated in Sports, Games and other events



5.9.2 No. of medals /awards won by students in Sports, Games and other events

| Sports : State/ University level | 07 | National level | X | International level | Х |
|-----------------------------------|----|----------------|---|---------------------|---|
| Cultural: State/ University level | X | National level | X | International level | Х |

5.10 Scholarships and Financial Support

| Full Freeship & Half Freeship | Number of students | Amount |
|---|--|----------------------|
| Financial support from institution | 12.5% (Gen) - Economically backward category | Tuition fee |
| Financial support from government | SC/ST/OBC Students | As per Govt. rule |
| Financial support from other sources | NIL | NIL |
| Number of students who received International/ National recognitions | NOT KNOWN | NOT KNOWN |

5.11 Student organised / initiatives

| Fairs | : State/ University level | X | National level | X | International level | X |
|--|---|------------|----------------|---|---------------------|---|
| Exhibition | n: State/ University level | X | National level | X | International level | X |
| 5.12 No. of social initiatives undertaken by the students 03 | | | | | | |
| 5.13 Majo Criteri | or grievances of students (i on - VI | f any) red | ressed: N.A. | | | |

6. Governance, Leadership and Management

6.1 State the Vision and Mission of the institution

| | VISION | |
|-----|---|--|
| | The concept of any institution is based upon some specific vision. Education needs the roots of vision so that the purpose of education - "All Round Development" can be fulfilled. Higher education aims at the all round development of intellectual, emotional and ethical aspect's of human personality. Raja Shiva Prasad College of Jharia in Dhanbad District of Jharkhand state has grown rapidly since its inception in 1951. The college is the widening of the mind and of the spirit in the coal - belt, around the vast area of more than hundred kilometers. The purpose of the college is to enhance and intensify one's vision of that synthesis of truth and beauty which is the highest and deepest reality. The golden teaching of RSP College is "Uttisthata jagrata". It means arise and awake. It forms the part of the statement of Swami Vivekananda, the most effective interpreter of Indian thought to the world | |
| | - "Arise! Awake! And Stop not the goal is reached". The forerunner and founders of our college were certainly inspired by this prophet and they adopted his imperishable message imparting "a man - | |
| | making" and "Life - building" education. | |
| Rev | | |

MISSION

So far so good, vision approached a mission for the future. An institution of higher education has only one mission which is also ours - "to facilitate a just equitable and human society". Ours is a multi faculty college with more than a dozen of departments. Different faculties and departments gives rise to an organic unity. Our aim is to cultivate the mind of the students as they may adjust themselves to the complicated social environment of the day. Cicero has rightly said - "Cultivation to the mind is as necessary as food is to the body". We envision to make the system more and more student friendly and learner oriented day by day. New methods of teaching and upgrading the delivery system are being assimilated. Efforts for faculty improvements, involvement of teachers in research activities alongwith class-room teaching, and their participation in orientation programmes and refresher courses has become the regular features of the college. We have the experience of organizing national level seminars & conferences for many times. Experiences hones the skill of Mankind. Such fruitful academic activities will certainly ensure quality education. The college is striving hard to bridge the gap between education and employment. Some vocational,

professional and job-oriented courses, such as B. Ed, B. B. A. etc. has been running for last many years. The motto of our college is to expand the intellect of the students and enable them to stand upon their own feet. Into-to, our vision is to ensure complete qualitative education.

6.2 Does the Institution has a management Information System

YES; Information could be available on website of the college.

6.3 Quality improvement strategies adopted by the institution for each of the following:

6.3.1 Curriculum Development

Curriculum development programme is controlled by the University

6.3.2 Teaching and Learning

Group discussion, remedial classes, Class Test, Classroom Seminars etc. are organized from time to time

6.3.3 Examination and Evaluation

Controlled by the University (Examination Section of the University fixes the Examination and evaluation programme)

6.3.4 Research and Development

Most of the teachers are engaged in research works in their respective fields. A few teachers have earned reputations in the fields of research and co-curricular actives.

6.3.5 Library, ICT and physical infrastructure / instrumentation

No further extension is allowed by the State Govt.. Although old facilities have been continuing but improved as well as upgraded ICT and library facilities are provided to faculty & students. There is no instrumentation centre in the college.

6.3.6 Human Resource Management

| • | Admission process (UG) is monitored by admission committee Problems of the students (if any) have to be placed before grievance redressal committee, complaint cell etc. Members of anti-ragging committee, discipline committee meet in a regular intervals of time (Once in a month) but no serious complain has so far been received in last academic year. |
|---|--|
|---|--|

6.3.7 Faculty and Staff recruitment

The college has no authority to recruit any faculty. Faculty recruitment is being done by the Govt. Organization like JPSC and /or University.

6.3.8 Industry Interaction / Collaboration

At present, no such collaboration exists. For any type of interaction/Collaboration, permission from the University is needed. But interactions/collaborations are being done for personal research works.

6.3.9 Admission of Students

Students take admission according to the guidelines as laid down by the University from time to time.

| 6.4 Welfare schemes for | Teaching | NO |
|------------------------------------|---------------|----------|
| 0.4 Wenale schemes for | Non teaching | NO |
| | Students | NO |
| 6.5 Total corpus fund generated | Rs2394566. | 00 |
| 6.6 Whether annual financial audit | has been done | Yes 🗸 No |

6.7 Whether Academic and Administrative Audit (AAA) has been done?

| Audit Type | External√ | | Internal√ | |
|----------------|--------------|--------------------------|--------------|----------------|
| | √Yes/No | Agency | √Yes/No | Authority |
| Academic | \checkmark | AG; Govt of JHARKHAND | \checkmark | VBU, Hazaribag |
| Administrative | \checkmark | AG; Govt of JHARKHAND | \checkmark | VBU, Hazaribag |

6.8 Does the University/ Autonomous College declares results within 30 days?

| For UG Programmes | Yes No 🗸 |
|---|----------------------|
| For PG Programmes | |
| Examination works are controlled by the | e University, not by |
| the college. | |

6.10 What efforts are made by the University to promote autonomy in the affiliated/constituent colleges?

-N.A.-

6.9 What efforts

6.11 Activities and support from the Alumni Association

Members meet the present staff & students and extend their hands of co-operation for doing the needful.

Members give suggestions for the improvement in the academic and extra as well as co-curricular activities.

6.12 Activities and support from the Parent - Teacher Association

- Parents approach to the teachers of the concerned departments/HODs for better improvements in the examination of their wards.
- Parents encourage their wards to attend classes regularly.
- Parents also interact in a positive way for improving academic & cultural activities carried out by the college, from time to time.

6.13 Development programmes for support staff

No programme has yet been developed in the college other than academic programmes.

6.14 Initiatives taken by the institution to make the campus eco-friendly

- Plantation by NSS Unit
- Discussions are being held in a regular intervals of time for making the campus eco-friendly.
- The college campus is declared as NO SMOKING ZONE. Intake of tobacco in any form is strictly prohibited in the college campus.

Criterion - VII

7. Innovations and Best Practices

- 7.1 Innovations introduced during this academic year which have created a positive impact on the functioning of the institution. Give details.
 - To restrict the no of students in admission process on merit basis for quality education.
 - To address the students by the Principal & HODs at the beginning of the session airing discipline, moral ethics & values for maintaining serene atmosphere of the college.
 - To conduct remedial classes, group discussions and classroom seminars to increase class room interaction among teachers & students.
 - To advice the students for using the library and internet for recent updating and advancement of knowledge.
 - To make the campus eco-friendly.
 - To conduct inter-departmental seminars for better academic understanding among the students and teachers.
- 7.2 Provide the Action Taken Report (ATR) based on the plan of action decided upon at the beginning of the year

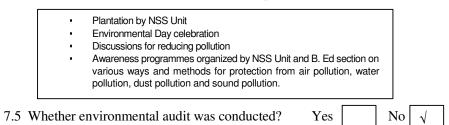
The instructions given in 7.1 have been followed and no adverse incident and negative remarks have been reported so far.

- 7.3 Give two Best Practices of the institution (please see the format in the NAAC Self-study Manuals)
 - 1. Improvement in performance of the students in University Examinations.
 - Detail analyses show that over all performances of the students in University examination are
 - moderately satisfactory. However, more improvement is required so that much more students should get their positions in top twenties by scoring more marks.
 - To achieve much better results, more remedial classes, group discussions and classroom seminars
 - should be organized in addition to the normal classes scheduled in the routine. Latest information should be given using ICT and advising the students for becoming more acquainted with internet and related websites. Students should be engaged to use the library and avail themselves of the facility more frequently.
 - Students are, in general, exposed to latest developments in the respective subjects/fields
 through
 - their participation in Seminars held at the college from time to time in different departments.
 - Evidence of success could be realized from the performances of the students.
 - Still, achievement is not up to the level of expectation because of less number of teachers and high
 - student-teacher ratio.
 - 2. Practice of social harmony for increasing unity, social responsibility and universal brother and sister hood.
 - At the beginning of the session, Principal and HODs address the students to throw light on the
 - chronological developments of the college and achievements of the college in the fields of academic performances, sports and culture.
 - Moral, ethical and social responsibilities are being discussed to reduce mental tension, bad habits, and unruly as well as unpleasant behaviour and to make them friendly to each other.
 - Importance of secularism and fundamentals of the constitution are also narrated to maintain social harmony and unity among the people of the society.
 - Parent-Teachers meeting are called on by the Principal/Professor-in-charge from time to time
 - to

discuss the academic progress of the students, their behaviour inside the campus and social attitudes of the students. Parents are advised to take care of their wards for maintaining social attitudes outside the college campus, regularity in study and engagement in sports & culture also.

*Provide the details in annexure (annexure need to be numbered as i, ii,iii)

7.4 Contribution to environmental awareness / protection



7.6 Any other relevant information the institution wishes to add. (for example SWOT Analysis)

| S: | |
|-----|--|
| | Oldest learning institute in coal belt and second oldest constituent unit of Vinoba Bhave University, Hazaribag. It is the oldest PG college (UGC approved) of the University in Dhanbad district. |
| | Good % of girl students have been studying in different courses. |
| | Highly qualified and hard working faculty members. |
| | Active and dedicated staff members. |
| | National Seminars/conferences are organized in regular intervals of time. |
| w: | • Several students participate in various cultural activities and inter college sports competition. |
| | Poor infrastructure restricts further development. |
| | High Student-teacher ratio creates problem for quality education. |
| · | Overburdened with +2 teaching. |
| | New constructions are not permitted except renovation. |
| 0: | |
| | Distance education/more vocational courses would be helpful to the economically backward classes in the surrounding area. |
| | Collaboration with industries/institutes like BCCL, SAIL, BSL, HEC, CIMFR, ISM etc. Could provide brighter future to the students. It would also help the teachers to peruse their research works. T: |
| | • Student-Teacher ratio is very high and hence, restriction in intake capacity is very much |
| | essential |
| | for quality education. |
| · · | Less numbers of administrative staff is an alarming threat to the college. |
| · · | Environmental pollution should be reduced for healthy and eco-friendly campus. |
| | |

8. Plans of institution for next year

| 1. | Renovation only cannot satisfy the need of the college hence, upgraded infrastructure facilities would be provided at the earliest for the betterment of academic as well as administrative activities. |
|----|---|
| 2. | International conference/Seminar should be organized. Faculty should take part at least 3-4 conference/Seminar per year and budgetary provisions should be allowed for this purpose. |
| 3. | Vacant faculty positions should be filled up so as to provide more remedial classes/interactive sessions for better performance of the students in university and other different competitive examinations. |
| 4. | Vacant posts of non-teaching staff (Class III & IV) must be filled up for smooth functioning of administrative works. |
| 5. | Placement cell and NSS unit should be made more effective. |
| 6. | Quality medical service should be provided to staff and students as far as practicable. |
| 7. | The campus should be made more eco-friendly and more ICT facilities should be available in the college campus. |
| 8. | E-library and transport facilities are urgently required. |
| | |
| | |
| | |
| | |

Name Dr. K. Bandyopadhyay Name Dr. J. N. Singh

Name Dr. J. M. Lugun

Signature of the Coordinator, IQAC

Jusingh

Signature of the Director, IQAC

qun. 7.7

Signature of the Chairperson, IQAC

Annexure I

Abbreviations:

| CAS | - | Career Advanced Scheme |
|------|---|--|
| CAT | - | Common Admission Test |
| CBCS | - | Choice Based Credit System |
| CE | - | Centre for Excellence |
| COP | - | Career Oriented Programme |
| CPE | - | College with Potential for Excellence |
| DPE | - | Department with Potential for Excellence |
| GATE | - | Graduate Aptitude Test |
| NET | - | National Eligibility Test |
| PEI | - | Physical Education Institution |
| SAP | - | Special Assistance Programme |
| SF | - | Self Financing |
| SLET | - | State Level Eligibility Test |
| TEI | - | Teacher Education Institution |
| UPE | - | University with Potential Excellence |
| UPSC | - | Union Public Service Commission |
| | | |
